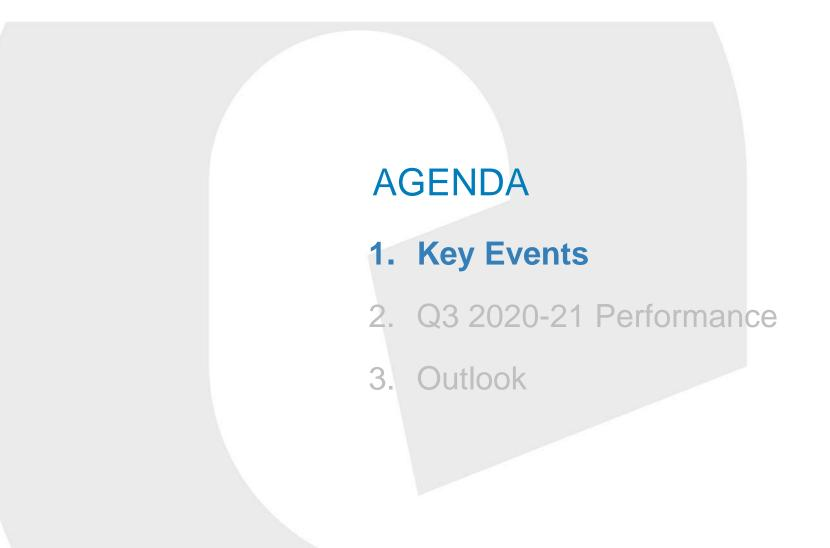


THIRD QUARTER 2020-21 REVENUES 11 May 2021











Q3 revenues of €301m, in line with expectations



€4.5bn **backlog** up 6% year-on-year and representing 3.5 years of revenues



Favourable outturn of Spring 2021 **renewal campaign with USG** at a record-high 95% renewal rate



Sustained progress in our Fixed Broadband rollout



Nine month performance enabling us to raise the bottom end of Full Year revenue objective range

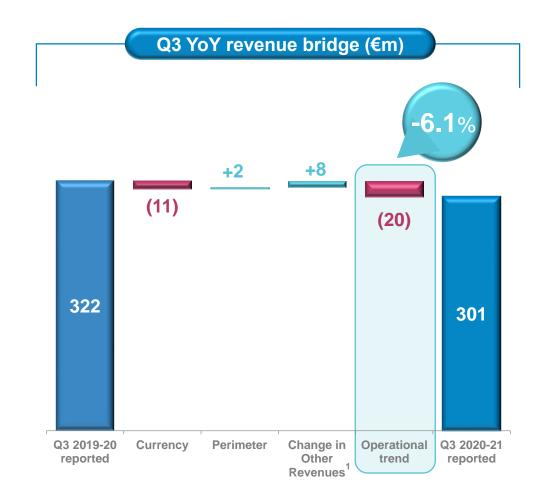


Entry into LEO space through investment in OneWeb



Q3 REVENUES IN LINE WITH EXPECTATIONS

- Total revenues of €301m, down -6.4%
- Slightly positive perimeter effect
 - €2m contribution from BBB Europe
- Negative currency effect
 - €/\$ rate of 1.22 vs 1.10 last year
- Positive swing of €8m in 'Other Revenues'
 - O/w +€8m related to hedging
- Revenues of the Operating Verticals down 6.1% like-for-like YoY



¹ Including Hedging revenues representing a +€8m impact



ROBUST COMMERCIAL ACTIVITY

Fixed Data

Multi-year contract with New Zealand's' operator for backhaul with E172B

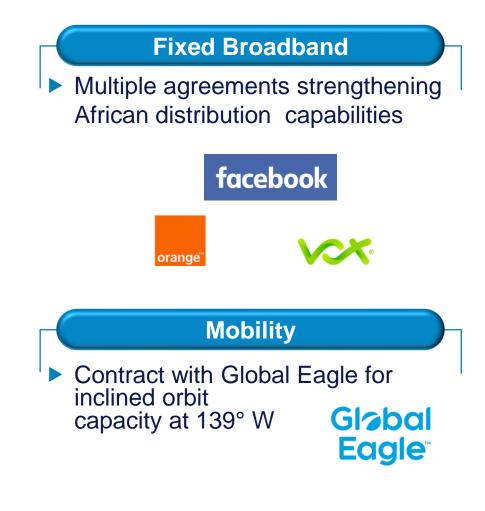
> Rural Connectivity Group

Government Services

Spring 2021 renewal rate with USG at c.95%, a record-high level







SUSTAINED PROGRESS IN FIXED BROADBAND ROLLOUT

PROGRESS IN WESTERN EUROPE

- EUTELSAT KONNECT now at full coverage
- Retail operations extended to new areas
 - Extended to the full territory in Germany, Spain and the UK
 - Commercial service launched in Portugal
- Gross subscriber additions gaining pace
- Ongoing wholesale discussions with operators
- Closing of the disposal of EBI¹ completing the reorganization of our distribution

STRENGTHENING DISTRIBUTION IN AFRICA

- South Africa: Wholesale agreement with Vox following agreement with Paratus
- DRC: Testing wholesale distribution with Orange
- Wifi Hotspots: Partnership with Facebook to roll out Express Wi-Fi hotspots across our African footprint

facebook





Attractive entry point to considerable LEO opportunity: \$550m for a 24% stake in an almost fully funded promising growth asset just ahead of partial commercial rollout



Oneweb ideally positioned to be among **the winners in NGSO** landscape thanks to strong spectrum rights, first mover advantage, powerful shareholder base and scalable technology



Compelling **economic potential** with revenues to reach c.\$1bn per annum in 3 to 5 years following full deployment and a highly profitable wholesale approach



Fully cash-funded and consistent with our **financial objectives**, hurdle rates, dividend policy and IG ratings



Strong **commercial potential** for 'win-win' co-operation thanks to **complementarity** of resources and assets







Q3 FY 2020-21 REVENUES BY APPLICATION

			REVENUES (€m)	LIKE-FOR-LIKE ² YOY CHANGE
	BROADCAST	629	182	-6.8%
	DATA & PROFESSIONAL VIDEO	13%	40	-6.7%
	GOVERNMENT SERVICES	13%	37	-0.3%
	FIXED BROADBAND	7%	21	+1.9%
-	MOBILE CONNECTIVITY	5%	16	-17.2%
TOTAL OPERATING VERTICALS			294	-6.1%
OTHER REVENUES			7	+€8m³

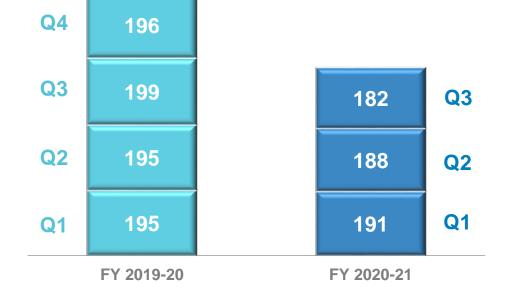
C eutelsat

¹ Share of each application as a percentage of total revenues excluding "Other Revenues". ² Change at constant currency and perimeter. The variation is calculated as follows: i) Q3 2020-21 USD revenues are converted at Q3 2019-20 rates; ii) Q3 2020-21 revenues are restated from the contribution of BBB to revenues. iii) Hedging revenues are excluded from Other Revenues. ³ Of which +€'8m related to hedging revenues

62%

BROADCAST

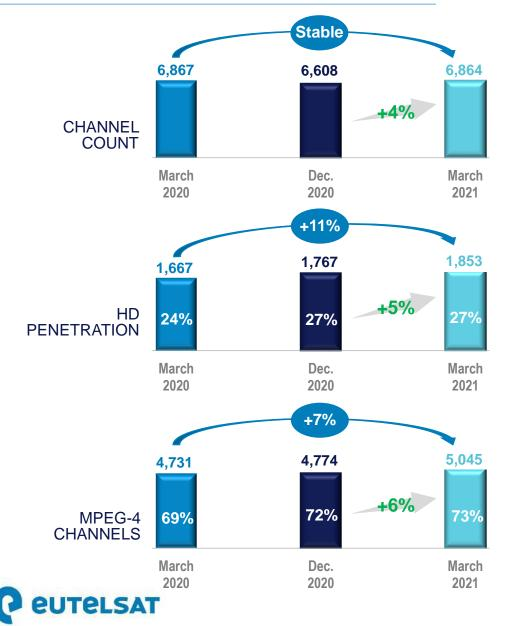
- Q3 revenues of €182m, down 6.8% YoY likefor-like¹ in line with expectations
 - Impact of the renegotiation of contract terms with Greece's Forthnet
 - Anticipated slowdown in the pace of new business due to Covid-19 crisis affecting notably distributors
 - Q3 2019-20 included a positive one-off of circa €1m
- Revenues down 2.8% QoQ
- Q4 revenues expected to be broadly stable vs. Q3
- Channel count
 - 6,864 channels at end March 2021, stable YoY
 - HD up from 24% to 27% implying 11% YoY growth



¹ At constant currency and perimeter



ROBUST CHANNEL KPIS



- Slight decline in Europe including lower line up at 5°W following E5WA end of life in stable orbit and decline in Sky Italia line-up
- Progression in emerging markets, in particular LATAM (BluTV) and SSA (Multichoice)

- Double-digit Y-o-Y growth in HD
- HD line-ups progressing at most key orbital slots
- 27% penetration

- MPEG-4 penetration more advanced than HD
- Transition almost completed at Hotbird

DATA & PROFESSIONAL VIDEO

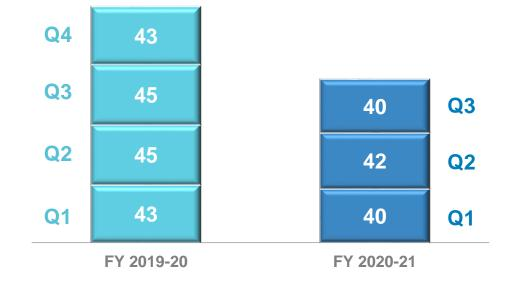
- Q3 revenues of €40m, down 6.7% Y-o-Y like-for-like¹
- Revenues down 4.0% Q-o-Q

Fixed Data

- Highly competitive environment
- Growth in volume notably in MENA and APAC partly offsetting price pressure

Professional Video still in decline

- Structural headwinds
- Phasing of a specific contract detrimental to H2 but neutral over the Full-Year

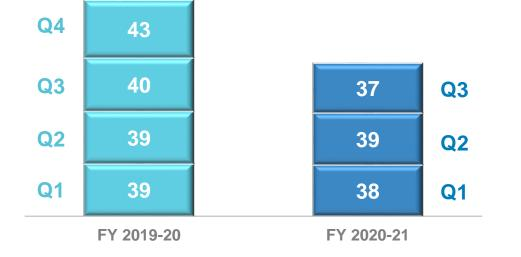


¹ At constant currency and perimeter



GOVERNMENT SERVICES

- Q3 revenues of €37m, down 0.3% Y-o-Y like-for-like¹
 - Contribution of EGNOS payload on E5WB
 - New business with USG customers
 - Negative carry-forward effect of 2020 USG renewals
- Revenues down 2.3% Q-o-Q
- Record high spring 2021 USG renewal rate of c. 95%
- Q4 revenues to reflect a tougher comparison basis
 - Q4 2019-20 included a positive one-off related to the relocation of E7A.

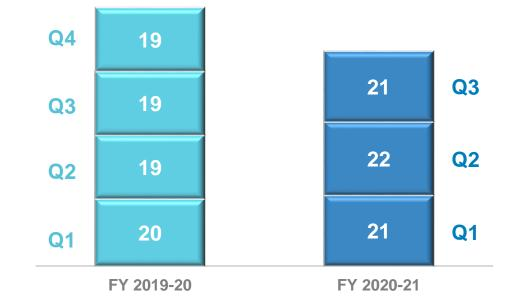




FIXED BROADBAND

Q3 revenues of €21m, up 1.9% Y-o-Y like-for-like¹

- Initial revenues from Konnect Europe including Orange contract
- Growth at our African operations
- Decline in the contribution of KA-SAT
- Revenues down 12.9% QoQ
 - Q2 included a high level of terminal sales
- EUTELSAT KONNECT now operating with full coverage
- Strengthening of distribution capabilities in Africa

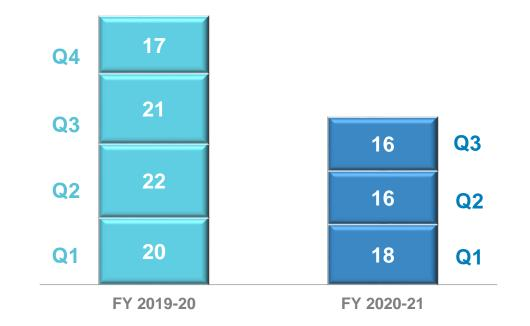


¹ At constant currency and perimeter



MOBILE CONNECTIVITY

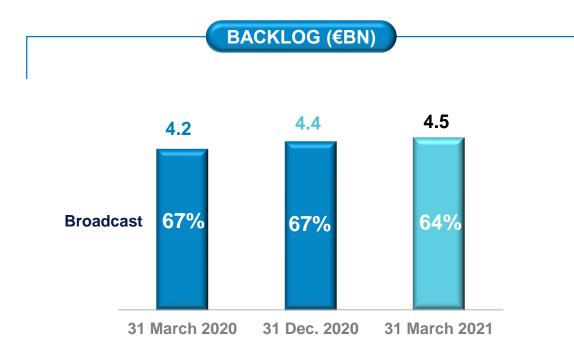
- ► Q3 revenues of €16m, down 17.2% YoY and stable QoQ like-for-like¹
- On-going impact of Covid-19 crisis on aero mobility
 - Lower airtime-related revenues on KA-SAT
 - Lower revenues from certain service providers
- Maritime remaining on an upward trend
 - Ramp-up of contracts signed in last couple of years
- Agreement with Global Eagle for inclined orbit capacity at 139°West



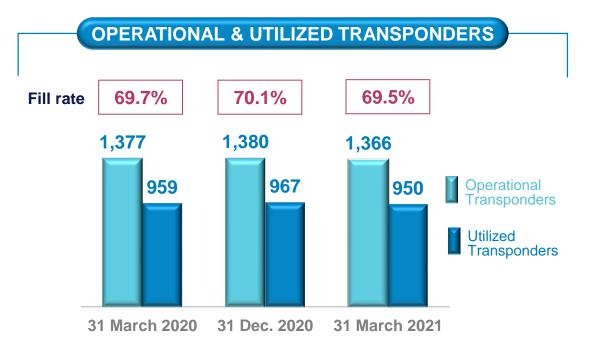
¹ At constant currency and perimeter



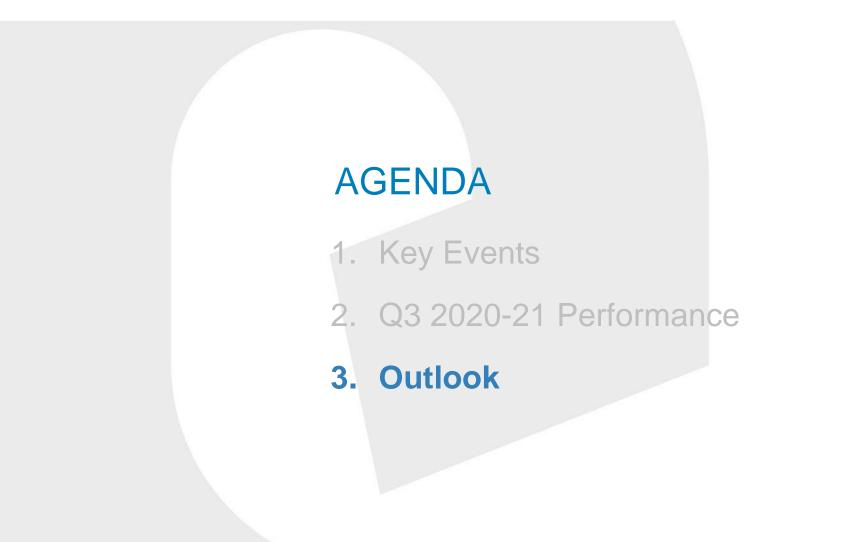
BACKLOG & FILL RATE



- Backlog up 6% YoY
- Including new EGNOS payload
- 3.5 years of revenues
- Broadcast accounting for 64%



- Operating TPE down 11 units / utilized TPE down 9 units YoY
- End of E48D life in stable orbit
- Fill rate around 70%





REVENUE OBJECTIVE RAISED ONCE AGAIN

OPERATING VERTICALS REVENUES ¹	Between €1,200 to €1,220m in FY 2020-21 ¹ Vs. between €1,190m to €1,220m previously
CASH CAPEX	Not exceeding average of €400m ² per year for the period July 2020 to June 2022
ADJUSTED DISCRETIONARY FREE CASH-FLOW ³	► Between €390m and €420m in FY 2021-22 ³
LEVERAGE	 Maintain investment grade rating Medium-term net debt / EBITDA ratio of c. 3x
DISTRIBUTION	Stable to progressive dividend policy

eutelsat

¹ Based on a €/\$ rate assumption of 1.14 and including the combined impact of the acquisition of Bigblu Broadband Europe and the disposal of EBI but excluding the effect of other

changes in perimeter if any. ² Including capital expenditure and payments under existing export credit facilities and other bank facilities financing investments as well as payments related to lease liabilities. ³ Based on a \in /\$ rate assumption of 1.14, excluding one-off impacts such as hedging, effects of changes in perimeter (if any) other than the acquisition of Bigblu Broadband Europe and the disposal of EBI, and one-off costs related to specific projects in particular to the LEAP 2 program and to the move to new headquarters.

DISCLAIMER

This presentation does not constitute or form part of and should not be construed as any offer for sale of or solicitation of any offer to buy any securities of Eutelsat Communications, nor should it, or any part of it, form the basis of or be relied on in connection with any contract or commitment whatsoever concerning Eutelsat Communications' assets, activities or shares.

This presentation includes only summary information related to the activities for the fiscal year 2020-21 and its strategy, and does not purport to be comprehensive or complete.

All statements other than historical facts included in this presentation, including without limitations, those regarding Eutelsat Communications' position, business strategy, plans and objectives are forward-looking statements.

The forward-looking statements included herein are for illustrative purposes only and are based on management's current views and assumptions. Such forward-looking statements involve known and unknown risks. For illustrative purposes only, such risks include but are not limited to: postponement of any ground or in-orbit investments and launches including but not limited to delays of future launches of satellites; impact of financial crisis on customers and suppliers; trends in Fixed Satellite Services markets; development of Digital Terrestrial Television and High Definition television; development of satellite broadband services; Eutelsat Communications' ability to develop and market value-added services and meet market demand; the effects of competing technologies developed and expected intense competition generally in its main markets; profitability of its expansion strategy; partial or total loss of a satellite at launch or in-orbit; supply conditions of satellites and launch systems; satellite or third-party launch failures affecting launch schedules of future satellites; litigation; ability to establish and maintain strategic relationships in its major businesses; and the effect of future acquisitions and investments.

Eutelsat Communications expressly disclaims any obligation or undertaking to update or revise any projections, forecasts or estimates contained in this presentation to reflect any change in events, conditions, assumptions or circumstances on which any such statements are based, unless so required by applicable law. These materials are supplied to you solely for your information and may not be copied or distributed to any other person (whether in or outside your organization) or published, in whole or in part, for any purpose.



FUTURE LAUNCHES

NAME	eutelsat	EUTELSAT HOTBIRD 13F	KONNECT VHTS	EUTELSAT HOTBIRD 13G	EUTELSAT 10B	EUTELSAT 36D
Orbital Position	48°East	13° East	TBD	13° East	10° East	36° East
Approx. Launch date ¹	Q3 2021	H2 2021	H1 2022	H1 2022	H2 2022	H1 2024
Manufacturer	EFENCE & SPACE	EFENCE & SPACE	ThalesAlenia	EFENCE & SPACE	ThalesAlenia	EFENCE & SPACE
Launcher	arianespace	TBD	TBD	TBD	arianespace	TBD
Coverage	Flexible	Europe	Europe	Europe	EMEA, Atlantic & Indian Ocean	Africa, Russia, Europe
Applications	Government	Video	Connectivity Government	Video	Mobile Connectivity	Video Government
Total Capacity (TPX ² /Spotbeams)	N/A	80 Ku ⁴	~230 Ka / 500 Gbps	80 Ku ⁴	12 Ku / 10C / c.35 Gbps	70 Ku
o/w Expansion ³	N/A	-	~230 Ka / 500 Gbps		-30 Ku c.35 Gbps	

COLORING CONTELSAT ¹ Calendar year |² Physical transponders |³Excludes unannounced redeployments ³ "Nominal capacity corresponding to the specifications of the satellites. Total operational capacity at the HOTBIRD orbital position will remain unchanged with 102 physical transponders (95 TPE), once regulatory, technical and operational constraints are taken into account."

Electrical propulsion

HTS Payload